

The Lexington Nonprofit Coalition is a local alliance of Kentucky Nonprofit Network members committed to a stronger, more unified nonprofit public policy voice in the Lexington community. The Coalition officially launched in late 2020, and the information below highlights its collective economic and community impact.

SERVING LEXINGTON



Members are collectively serving over 1,023,048 constituents annually

KEY TO OUR WORKFORCE



6,584 full-time employees 1,343 part-time employees

SIGNIFICANT ECONOMIC IMPACT



\$640 million in annual payroll & other expenditures contributing to the Lexington economy

100%

of Lexington residents benefit from the work of nonprofits

41 member organizations

across Lexington...and growing

REVENUE SOURCES: HOW LEXINGTON NONPROFIT COALITION MEMBERS ARE FUNDED



Total Annual Revenue: \$674 million

74% Program Revenue

(including fee for service income and government grants and contracts)

20% Contributed Revenue

(private donations from individuals, foundations, corporations, and bequests)

6% Other Revenue

(investment and interest income, etc.)



















































































Kentucky MORE CHARITY Nonprofits: MORE CHARITY

A SNAPSHOT OF CHARITABLE NONPROFITS STATEWIDE

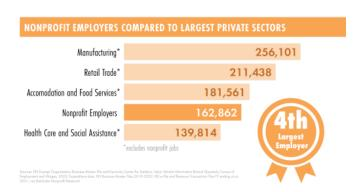
501(c)(3) Organizations Filing IRS Form 990 & 990-EZ






1 in 10

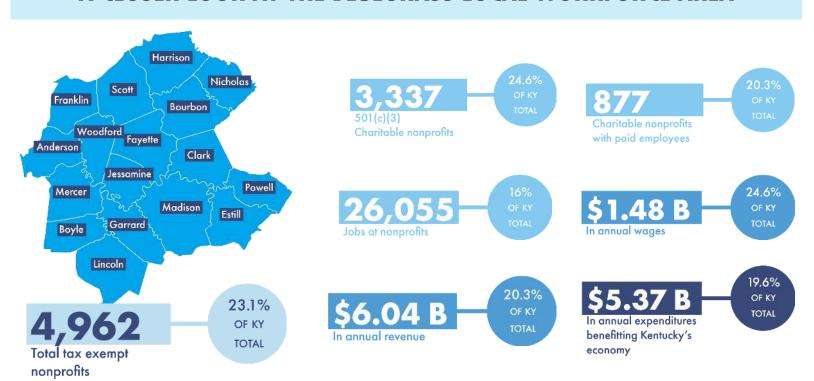
Kentucky private sector jobs are at nonprofits





Sources: IRS Exempt Organization Business Master File and Kentucky Center for Statistics, Labor Market Information Branch Quarterly Census of Employment and Wages, 2022; Expenditure data: IRS Business Master Files 2019-2022; IRS e-File and Revenue Transactions [Insert Yearling (Control 2012), via Detail does Nonemon Research

A CLOSER LOOK AT THE BLUEGRASS LOCAL WORKFORCE AREA



Sources: IRS Business Master Files 2019-2022; IRS e-File and Revenue Transaction Files FY ending circa 2021, via DataLake Nonprofit Research; IRS Exempt Organization Business Master, October 2023 and KY Center for Statistics, Labor Market Information Branch Quarterly Census of Employment and Wages, 2022